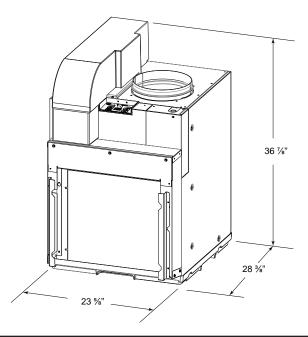
## AZ9VH12EBM

## GE Zoneline Heat Pump, Single Package Vertical Air Conditioner, 265 Volt

Features
Inverter Driven, Variable Speed Compressor
Adjustable Speed Make Up Air
Ultra-Low Heat Pump Operation (Down to 0 deg F)
Streamlined Installation with Insta-Platform™ (sold separately)
Self-Contained Drainage
Fast-Connect Plumbing
Quick Install Plenum (sold separately)
Self-Aligning, Lock in Place System
Onboard Diagnostics
Rustproof Bulkhead and Base Pan
Ultra-Quiet
Smart HQ Wi-Fi (Optional)

Warranty	
Parts Warranty	Limited 5-year
Labor Warranty	Limited 1-year entire appliance Limited 5-year sealed system
Warranty Notes	See written warranty for full details

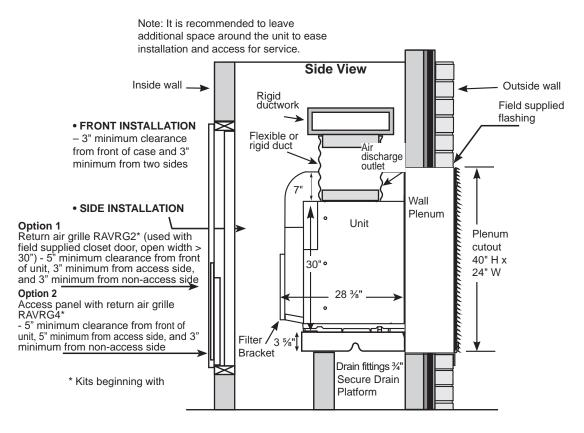




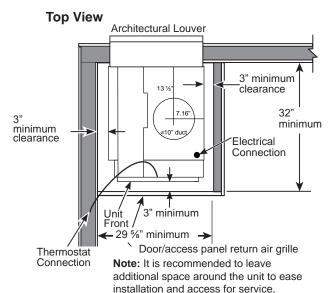
Performance Data at 265V		
Nominal Cool Capacity:	11,700 BTU	
Cooling Capacity Range @95F:	5,200 -16,200 BTU	
EER2:	11.6	
SEER2:	15.5	
Nominal Heating Capacity:	10,800 BTU	
Heat Pump Capacity Range @47F:	4,500 - 13,000 BTU	
COP@47F:	3.4	
HSPF2:	6.5	
Make Up Air CFM Range:	30-70 (no filter), 25-70 (with MERV13 Filter Kit)	

## POWER CONNECTION REQUIREMENTS (RESISTANCE HEAT)

265 VOLT	12,000 BTUh		
POWER CONNECTION KIT	RAK515D	RAK520D	RAK530D
Heater BTUh	8,360	11,770	17,060
Total Watts	2,568	3,568	5,118
Heater Watts	2,450	3,450	5,000
Total Heating Amps	9.2	13	18.9
MCA	15	20	30
Recommend Protective Device (MOCP)	15 amp time delay fuse or breaker	20 amp time delay fuse or breaker	30 amp time delay fuse or breaker

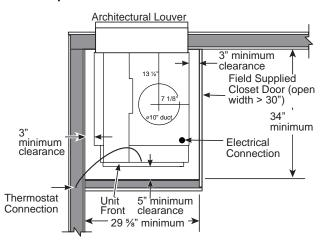


#### FRONT INSTALL

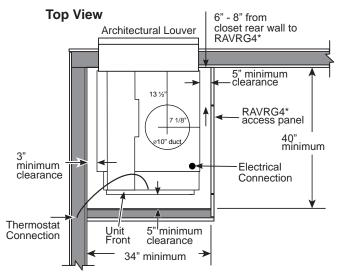


# SIDE INSTALL Option 1 (RAVRG2\* in Door or closet wall)

#### **Top View**



### SIDE INSTALL Option 2 (RAVRG4\*)



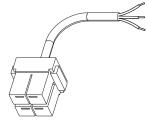
For RAVRG4\*: After installing RAVDPLAT per instructions, slide rear of unit through RAVRG4\* and rest it on platform in the closet. Rotate unit 90° so that rear of unit is facing the wall plenum. Follow remaining instructions for installing unit to wall plenum.

2 31-5000848 Rev. 0

## **ACCESSORIES for NEW Installation**

Accessory and model number	Appearance	Cutout Dimensions
Plenum (telescoping) RAVWPT15B 8"-15"D x 23¾"W x 39¾"H *excluding flange		Cutout Dimensions: 24"W x 40"H
Architectural Louver RAVAL4		Architectural Louver designed to fit the following Plenums: RAVWPT15B 8"-15"D x 23¾"W x 39¾"H
Access Panel with Return Air Grille (optional) RAVRG4*		Cutout Dimensions: 281/8"W x 551/8"H
Return Air Grille (optional) RAVRG2*	22 1/2"	Cutout Dimensions: 20%"W x 20%"H
<b>Drain Platform</b> RAVDPLAT		Not Applicable
MUA filter (optional) RAA13V		Not applicable

#### **Power Connection – Direct Connect**



Options:

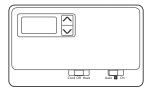
**RAK515D - 265V, 15 Amp** 

**RAK520D - 265V, 20 Amp** 

**RAK530D - 265V, 30 Amp** 

Note: See page 1 for Electrical Data

# Wall Thermostat (appearance may vary)



Options	Communication Type
RAK150VF2	Standard, 8-wire
RAK190V	Two Way, 5 wire

31-5000848 Rev. 0